

EXEL-L series increased safety lighting fixtures for LEDs resin-bonded strips are suitable to be installed in hazardous areas where a high degree of protection and resistance against corrosion is required. EXEL-L series is GRP made and features the 'Ex de mb op is' according to the safe optical radiation standard. It's equipped with LED strips sealed in a transparent resin. The LED strips are manufactured by Cortem and they are certified and supplied along with the lighting fixture. The through wiring double ended makes installation on field easier and faster. The transparent cover is clipped into place on both sides of the fixture body with 8 clips on the EXEL-215L model and 14 clips on the EXEL-230L unit. This ensures excellent protection against dust and water over time. A safety switch housed inside the lighting fixture cuts off automatically the power supply when the lighting fixture is opened for the LED module and/or electrical component replacement. The EXEL-L series provides twelve models fitted with a Ni-Cd battery with electronic inverter for use in emergency operation. Thanks to the use of LED technology applied also on the emergency models, the operating time and the energy saving are considerably greater.

A red LED warning light comes off if the battery needs to be replaced due to a short circuit or if the battery itself is dead.

Application sectors:



plants



produce



Onshore plants applications



temperatures petrochemical



Chemical and plants



water purification



Naval installations



100% Cortem product

CERTIFICATION DATA Classification: Category 2GD Group Installation: EN 60079.14 zone 1 - zone 2 (Gas) zone 21 - zone 22 (Dust) C€ 0722 ⟨ II 2GD - Ex db eb mb op is IIC T6/T5 Gb **Marking:** Ex tb op is IIIC T...°C Db IP66 Certification: **ATEX CML 15 ATEX 3188X** CML 15.0044X **IEC Ex** All IEC Ex and INMETRO certification datacan be www.cortemgroup.com INMETRO DNV 12.0055 X CENELEC EN60079-0: 2012, EN60079-1: 2007, EN60079-7: 2007, EN60079-18: 2015, EN60079- 28: 2015, EN60079-31: 2014 and EUROPEAN DIRECTIVE 2014/34/UE. IEC60079-0: 2011, IEC60079-1: 2007-04, IEC60079-18: 2014, IEC60079-28: 2015, Standards: IEC60079- 31: 2013, IEC60079-7: 2006-07 European Directive 2004/108 Electromagnetic compatibility European Directive 2012/19/UE, 2002/96/CE, 2003/108/CE WEEE European Directive 2011/65/UE RoHS

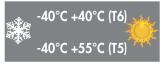
Class temperature:







Ambient temperature:





Degree of protection: **IP66**



Black shock and UV resistant fibreglass reinforced anti-static polyester resin Body:

Diffuser: Transparent polycarbonate, shock and UV resistant

Protected opening system: Sliding system operated by a hexagonal-head tool (for safety reasons, the fixture can not be

opened without the tool)

Acid/hydrocarbon resistant expanded silicone Gasket:

Reclining frame: Aluminium and stainless steel

Inner fixed frame: Extruded aluminium **Bolts and screws:** Stainless steel

4 x Ø25.5 entries (suitable for ISO M25x1.5 threads). Lighting fixture kit contains 3 model **Entries:**

PLG2ILXE7 plugs and 2 model NAVP25IXE-X6DS cable glands for non-armoured cable

Nickel plated brass inserts with 2 x M8 holes Mounting:

ELECTRICAL FEATURES

Ballast: Electronic

Rated voltage: 110/277 Vac - 127/300 Vdc (EXEL-215L, EXEL-130L)

> 220/240 Vac/dc (EXEL-230L) 220/240 Vac (EXEL-115L)

50/60 Hz Rated frequency:

Connection: Directly to terminal board L, N, Pe section 4 mm² terminal board with jumpers suitable for

through wiring double ended

Electronic inverter 110/240 Vac 50/60 Hz, 110-270 Vdc. Batteries Ni/Cd, 4 Ah o 7 Ah, 6V **Emergency unit:**

Wiring: Silicone rubber cables with glass braid insulation for high temperatures

ACCESSORIES AVAILABLE / SPECIAL REQUESTS

Installation brackets

Grey polyester resin body (code EXEL-215LG)

Cable entry: 4 x Ø20.5 holes. Lighting fixture kit contains 3 model PLG1ILXE7 plugs and 2 model NAVP20IXE cable glands for non-armoured cable (code EXEL-215L/20)

Earthing continuity plates for metal cable glands



Inner fixed frame in extruded aluminium for components housing

Battery pack

Resin-bonded LED strips certified by Cortem CE Ex II 2GD Ex e mb IIC T.. Gb Ex mb IIIC T..°C Db IP6x

Certified electronic inverter housed in cylindrical aluminium box with one end sealed to allow passage of cables

Electronic ballast by Cortem according to: EN 61347-1, EN 61347-2-13, EN 62384, EN 61000-3-2, EN 61000-4-5, EN 55015, EN 61547

Reclining frame in alluminium and stainless steel for LED tubes housing

Safety switch

Terminal board section 4 mm²

Quick access

Thanks to the new reclining frame on which the LED strips are housed, it's possible an easy access to the inside part of the lighting fixture. This system simplifies the maintenance and any interventions on the electrical part by the operator, ensuring greater safety and quick service

180° opening of the transparent diffuser by means of a hexagonalhead tool





Manually loosening the two screws, you can recline entirely the frame and access directely to the electrical components.



Internal electrical components easily accessible by the operator for a rapid replacement in case of fault. Wiring is carried out with safety and without that detached parts of the frame obstacle maintenance operations.

Normal working

Code		Dimensi	ions mm		Watt	LED strips	Dower ounnly	Weight	
Code	Α	A1	В	C	watt	n°	Power supply	kg	mm
EXEL-115L	785	420	185	155	17	1	220-240 Vac 50/60Hz	4,9	195x155x820
EXEL-215L	785	420	185	155	29	2	110-277 Vac 50/60Hz 127- 300 Vdc	4,9	195x155x820
EXEL-130L	1370	720	185	155	29	1	110-277 Vac 50/60Hz 127- 300 Vdc	9,2	196x155x1400
EXEL-230L	1370	720	185	155	56	2	220-240 Vac/dc 50/60Hz	9,2	196x155x1400

Normal + emergency working

Dimension		ons mi	m Operating		LED			Discharge	Weight		
Code	Α	A1	В	C	type	strips n°	Power supply	Watt	time in minutes	kg	mm
EXEL-115LEF4	785	420	185	155	normal + emergency	1	220-240 Vac 50/60Hz	17	180'	7,2	196x155x820
EXEL-215LEF4	785	420	185	155	normal + emergency	2	110-240 Vac 50/60Hz 127-270 Vdc	29	180'	7,2	196x155x820
EXEL-130LEF4	1370	720	185	155	normal + emergency	1	110-240 Vac 50/60Hz 127-270 Vdc	29	180'	10,1	196x155x1400
EXEL-230LEF4	1370	720	185	155	normal + emergency	2	220-240 Vac/dc 50/60Hz	56	180'	10,1	196x155x1400
EXEL-115LEF7	785	420	185	155	normal + emergency	1	220-240 Vac 50/60Hz	17	240'	7,2	196x155x820
EXEL-215LEF7	785	420	185	155	normal + emergency	2	110-240 Vac 50/60Hz 127-270 Vdc	29	240'	7,2	196x155x820
EXEL-130LEF7	1370	720	185	155	normal + emergency	1	110-240 Vac 50/60Hz 127-270 Vdc	29	240'	10,1	196x155x1400
EXEL-230LEF7	1370	720	185	155	normal + emergency	2	220-240 Vac/dc 50/60Hz	56	240'	10,1	196x155x1400

Single and double lamp units with separate emergency battery pack for temperatures of -20°C to + 55°C example code EXEL-115LEF4**E**

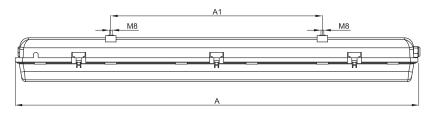
Only emergency working

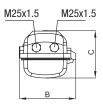
Code	D A	imensi	ons mn B	ı C	Operating type	LED strips n°	Power supply	Discharge time in minutes	Weight kg	mm
EXEL-115LEE4	785	420	185	155	only emergency	1	110-240 Vac ±10% 50/60Hz	180'	7,2	196x155x820
EXEL-130LEE4	1370	720	185	155	only emergency	1	110-240 Vac/dc ±10% 50/60Hz	180'	10,1	196x155x1400
EXEL-115LEE7	785	420	185	155	only emergency	1	110-240 Vac ±10% 50/60Hz	240'	7,2	196x155x820
EXEL-130LEE7	1370	720	185	155	only emergency	1	110-240 Vac/dc ±10% 50/60Hz	240'	10,1	196x155x1400

Single and double lamp units with separate emergency battery pack for temperatures of -20°C to + 55°C example code EXEL-115LEE4**E**

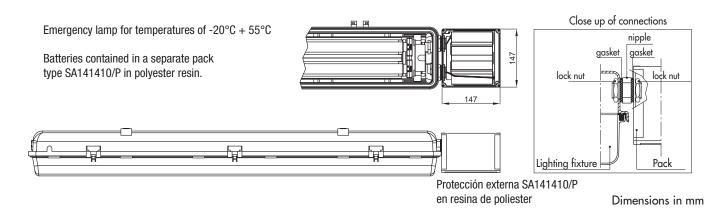
DIMENSIONAL DRAWING







Single and double lamp units with separate emergency battery pack for temperatures of -20°C to + 55°C



DON'T FORGET TO ORDER THE ACCESSORIES

Example: Type of lighting fixture + EXEL-215L

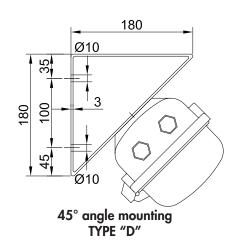
U bracket G-0609

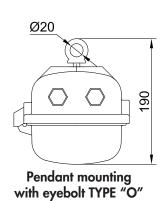
other ...see key



ILLUSTRATION	DESCRIPTION	MODEL	FEATURES	CODE	KEY
M8	Tige	Length: 250 mm	Material: stainless steel	BRF8MIN/250	SPARE PART
Q	Eyebolt		Material: galvanised steel	GOF-8	SPARE PART
910 Ø10	Type U bracket complete with screws		Material: bracket: galvanised steel screws: stainless steel	G-0609	SARE PAT
Ø10 Ø10	Type V bracket complete with screws		Material: bracket: galvanised steel screws: stainless steel	G-0610	COSSOON CONTRACTOR
210	Type D bracket complete with screws		Material: bracket: galvanised steel screws: stainless steel	G-0611	SARE PART

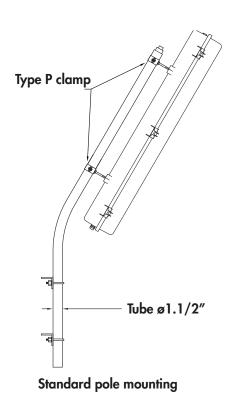
ILLUSTRATION	DESCRIPTION	MODEL	FEATURES	CODE	KEY
1½- 07	Type P bracket		Material: bracket: galvanised steel screws: stainless steel	G-0480	ECCESSORO TECNMINO
		EXEL-115L		B115-0300/1	
	LED resin-bounded	EXEL-215L	LED strips	B215-0300/1	SPARE PART
(4 B)	module	EXEL-130L	exec. Ex mb	B130-0300/1	
		EXEL-230L		B230-0300/1	
		EXEL-115L		D40, 000	
	T . I:((EXEL-215L	Material:	B18-363	SPARE PART
	Transparent diffuser	EXEL-130L	polycarbonate	Dac aca	
		EXEL-230L		B36-363	
	Non-armoured cable gland complete with rubbers, seal and lock nut	ISO M25x1,5	Ex e II IP 66/67 (std. range cavo 10-18)	NAVP25IXE-X6DS	FRAE FART
	Plug with seal and lock nut	ISO M25x1,5	Ex e II IP 66/67	PLG2ILXE7	SPARE FRAT
	Hexagonal-head tool	Hexagon 10		CLAFT10	SPARE PART
	Electronic inverter		110-240 Vac, 110-270 Vdc	EI-30L/2	START START
			4 Ah 6V NiCd	G-0309B	
	Battery pack				SPARE PART
			7 Ah 6V NiCd	G-0309	
		EXEL-115L	220/240 Vac 50/60Hz	EB115L	
	Electronic ballast	EXEL-215L EXEL-130L	100/277 Vac 50/60 Hz 127/300 Vdc	EB215L	SPART PART
•	Electronic ballast	EXEL-230L	220/240 Vac/dc 50/60 Hz	EBL3040-1-90/1	SPAR FART
	Earthing continuity	Holes M25x1.5	Material:	B-479	SPARE BART
	plates for metal cable glands	Holes M20x1.5	brass	B-479/1	

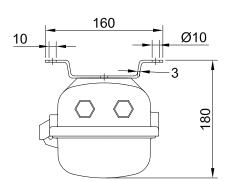




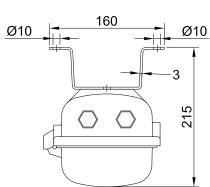
1 1/2"

Mounting using 1.1/2" metal clamps TYPE "P"

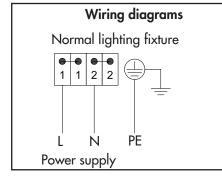




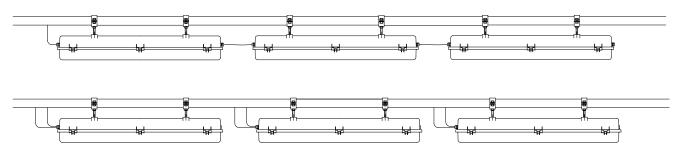
Low ceiling mounting with clamp TYPE "U"



High ceiling mounting with clamp TYPE "V"




Connections can be made on either side of the fixture body for simple, fast installation

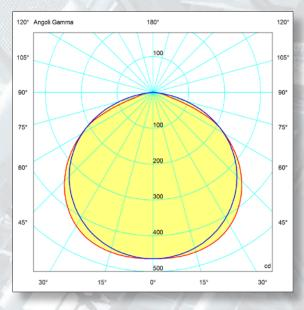


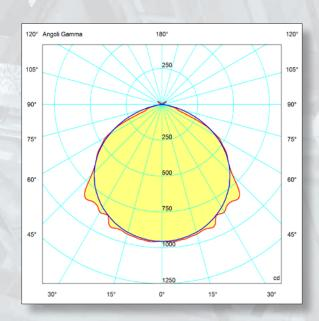
Electrical features	EXEL-115L	EXEL-215L	EXEL-130L	EXEL-230L
Power supply:	220-240 Vac	110-277 Vac/dc	110-277 Vac/dc	220-240 Vac/dc
Rated frequency:	50-60 Hz	50-60 Hz	50-60 Hz	50-60 Hz
Power consumption:	17 W	29 W	29 W	56 W
Connection:		Direct connection to te Section 4mm², suitabl		
Power factor:	>0,94 *	>0,93 *	>0,93 *	>0,98 *
Rated current:	81 mA*	146 mA*	146 mA*	265 mA*
EMC (electromagnetic compatibility):	E1	N 55015, EN 61547, IEC	61000-3-2, IEC 61000	-3-3
THD (total harmonic distortion):		<4% 230 \	/ac, 50 Hz	
Over-voltage protection:	4 kV	4 kV	4 kV	4 kV
Driver performances:	Over-Voltag	e protection, Over-Curre	nt protection, Short-Cir	cuit protection
Photometric features				
LED:		Resin-bonde	ed LED strips	
Viewing angle:	120°	120°	120°	120°

LED:	Resin-bonded LED strips					
Viewing angle:	120°	120°	120°	120°		
LED Colour temperature:	5000 K	5000 K	5000 K	5000 K		
CRI:	80	80	80	80		
Instant Restrike:	SI	YES	SI	YES		
Lumen:	1426 lm	2850 lm	2817 lm	5637 lm		
Maximum light intensity:	464 cd	927 cd	960 cd	1920 cd		
Overall efficiency:	84 lm/W	98 lm/W	98 lm/W	100 lm/W		

^{*} Test at 220Vac

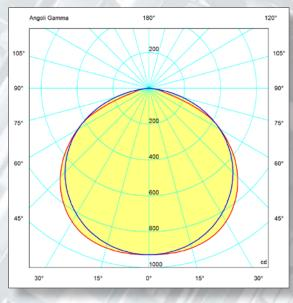




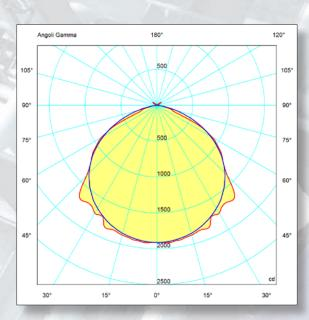


EXEL-115L

EXEL-130L



ED.2022



EXEL-215L EXEL-230L

On Cortem Group web site you can download .LDT and .IES lighting data files for the design and simulation of lighting levels in 2D and 3D, rendering and ray tracing.

= plane 90270= plane 0180

A.104